





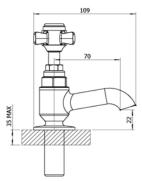


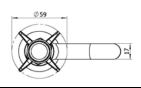


SEQUEL 477030 – BASIN TAP PAIR









Feat	tures	& B	ene	efits



Specification								
Finish	Ch	Chrome						
Body	Bra	Brass						
Fittings Metal backnut &					washer			
Connection	ail							
Min dynamic pressure					0.1			
Max dyn	6							
Max static pressure					16			
Max wat	85°C							
Flow rates								
Pressure	0.1	0.5	1		3			
L/min	10.4	32.2	46.9		84.1			

All Pressures are in Bar.

Dimensions supplied are nominal and subject to tolerance.

Inclusion of aerator (if supplied) or restrictors (sold separately unless stated) will affect flow rate result.


Performance details are based on trials under test conditions and for guidance only.

The Company reserves the right to change product specification without prior notice.

Certifications



Tested at 0.2 bar



COMAP UK Ltd. Unit C6, William Way, Moss Ind Est, St Helens Rd, Leigh. Lancashire. WN7 3PT www.comaptaps.co.uk

